




Notes for Using Track-Kit at your Medical Facility

- Most tasks can be done by scanning a barcode. Track-Kit will show you where the kit is in the workflow
- Your primary responsibilities in Track-Kit are to receive and collect kits.
- Other tasks you may need to perform include resetting a survivor password, collecting kits on behalf of other facilities, generating reports and performing administrative duties.

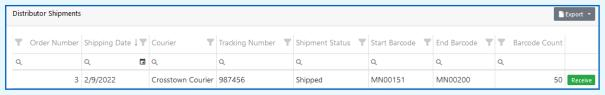
Receiving and Collecting Kits

Receiving a Shipment

Go to the **Orders** worklist and click on the **Receive** button.



Follow the system prompts to add kits to your medical facility's inventory.



Collecting a Kit



- Scan the kit barcode to open Kit Details.
- Enter mandatory fields (marked with a red asterisk *).
- You cannot save your work without entering these fields.

Is this an Unrestricted Kit?

Answer **Yes** if the survivor consents to forensic testing. Track-Kit sends a notification to the designated law enforcement agency to pick up the kit and deliver it to a lab for testing..

Answer **No** if the survivor does not consent to forensic testing. All restricted kits will go to the Bureau of Criminal Apprehension for storage. You must indicate if law enforcement pickup is required. Track-Kit will send a notification to law enforcement to pick up the kit unless you say it is not needed.

Toxicology Samples

Indicate if blood or urine samples are collected. When you answer Yes, you will be prompted to enter the blood or urine kit number, if applicable.

Reset Survivor Password

You can help survivors reset their passwords by clicking on this button and following the prompts.

	,
General Details	
Barcode 🕜	MN00131
Kit Type 🕜	Sexual Assault Kit
Status 🕜	In Medical Facility
Tracking Completion Date	
0	
Medical Facility Details	
Wedical Facility Details	
MF Kit Status 😯	In Inventory
Collector * 😯	Donna Anderson
Collection Date * 😯	3/9/2022
ls this an Unrestricted Kit? *	○ Yes ○ No
?	
Law Enforcement Agency	Select
? LEA Reporting County ?	Select
Blood Sample? * ?	Yes No
Urine Sample? * ?	Yes No
Other Items (2)	Yes No
	N/A Yes No
lab?	© 14/A 0 163 0 140
Enter a tracking number if applicable	





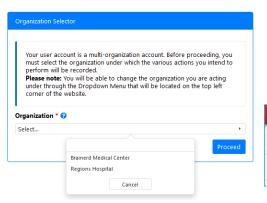


The kit types tracked by your system have different barcode formats:

- MN#### Sexual assault kits, or SAKs, these barcodes are affixed at the distributor.
- LMN#### SAKS that were in inventory before the launch of Track-Kit in your state.
- OS##### SAKs collected by an out-of-state organization. These kits are sent from the out-of-state organization to law enforcement.

Roaming Collector

Nurses who perform collections at more than one facility select the location where they are collecting upon sign-in. Once on the home page, click the drop-down list at top left corner to change locations.







Required fields missing

Track-Kit does not block the workflow of the kit if the Collector and the Collection date fields are incomplete. However, the kit appears in **Missing Information** worklist until you enter the missing data.



Generate reports

Configure pre-defined reports to your preferences and save for future reports.

Q Dynamic Search

Advanced search features

Apply filters to conduct a multilayered search and save your query for future searches

Administration Center

If you have administration privileges on your account, you can manage the Administration Center for your site. It is possible that not all administrative features are enabled for your account.



Organization interact with selected law and Survivor summary Contact Dashboard information charts

View and

enforcement facility

Link commonly Add as many Track-Kit Users and Collectors to your site as required. Track-Kit Users are agencies to your account holders and can log into the system. Collectors represent the SANEs at the medical facility. Not all Collectors are Track-Kit Users.

Edit Notification Types Post Bulletin (pre-written email meessages). Board Messages Add and edit Notification Recipients.

Edit Portal Site Settings

Configure automatic kit orders